PERFLUORODECALINE/HYDROCARBON SYSTEMS PREDICTION AND CORRELATION OF LIQUID-LIQUID EQUILIBRIUM DATA

M.G. BERNARDO GIL

C.P.Q.U.T.L. - I.S.T. - 1096 Lisboa Codex (Portugal)

L.J.S. SOARES

Universidade do Minho - L. Paco - 4719 Braga Codex (Portugal)

(Received February 11, 1986; accepted in final form September 24, 1985)

ABSTRACT

Bernardo Gil, M.G. and Soares, L.J.S., 1986. Perfluorodecaline/hydrocarbon systems prediction and correlation of liquid-liquid equilibrium data. *Fluid Phase Equilibria*, 25: 291-302.

Experimental binary, ternary and quaternary liquid-liquid equilibrium data for systems containing perfluorodecaline (PFD) and some hydrocarbons were determined.

Binary NRTL, UNIQUAC and UNIFAC parameters were obtained, from the binary, the ternary and the quaternary experimental data: for the calculation of parameters from binary data a Newton-Raphson technique was used and the parameters so obtained—for each temperature (T)-were linearly correlated with T and 1/T. Predicted binary, ternary and quaternary data were then compared with the experimental results; a Nelder-Mead method was used for the calculation of the binary parameters from ternary tie-line data.

UNIFAC group parameters for the interaction CH_2/CF_2 and $CH=CH_2/CF_2$ were obtained.

Attempts were made, and are discussed, to: correlate UNIFAC parameters with the number of carbon atoms and temperature; obtain a set of NRTL and UNIQUAC parameters yielding the overall best fit for the systems under consideration.

INTRODUCTION

Numerous equations have been proposed relating the activity coefficients to liquid mole fractions, namely equations based on the local composition model (Renon and Prausnitz, 1968; Abrams and Prausnitz, 1975; Fredenslund et al., 1975). The assessment of a correlating equation requires the availability of binary mutual solubility data, ternary and quaternary tie-line data and binary and ternary vapour-liquid equilibria data at the same temperature.

Perfluorocarbon/hydrocarbon systems are particularly adequate, as ternary and quaternary mixtures change swiftly from type to type of equilibrium pattern over a small temperature range. A comprehensive determina-

0378-3812/86/\$03.50 © 1986 Elsevier Science Publishers B.V.

tion and analysis of binary, ternary and quaternary data was, therefore, undertaken.

The experimental results were obtained on an equilibrium still, similar to that described by Soares (1972) and Soares et al. (1974), using gas-liquid chromatographic analysis, and will be published elsewhere. The present paper concerns itself with the correlation of binary and multicomponent data, with particular emphasis on that building up to the quaternary system perfluorodecaline/n-heptane/l-hexene/n-hexane.

CALCULATION PROCEDURES

Methods using a system of non-linear equations

Combining the thermodynamic condition of equilibrium with the relevant stoichiometric relations yields (Soares, 1972; Soares et al., 1974) a system of N non-linear equations

$$F_i(A_1, A_2, x_{1j}, \dots, x_{Nj}, T) = \ln \frac{\gamma_{1l}}{\gamma_{l2}} - \ln \frac{x_{l2}}{x_{1l}} = 0 \qquad i = 1, N$$
(1)

 $A_1, A_2,...$ being the adjustable parameters of the selected correlating equation, $x_{1j},...x_{Nj}$ the composition of components 1 to N in phase j and T the temperature.

This system of equations was solved using a Newton-Raphson technique, modified to avoid the trivial solution and ensure rapid convergence (Soares, 1972) enabling not only the calculation of binary parameters from mutual solubility data, but also the prediction of binary and multicomponent data, once the correlating equation parameters were known.

The NRTL (Renon et al., 1971) and UNIQUAC (Abrams and Prausnitz, 1975) parameters (A_k) obtained from mutual solubility data were then correlated with the temperature, through

$$A_{k} = c + d \cdot T$$

$$A_{k} = c' + d'/T$$
(2)
(3)

Methods using an objective function and a Nelder-Mead minimization procedure

Binary NRTL, UNIQUAC and UNIFAC parameters were also obtained by correlation of ternary data, using a Nelder-Mead minimization procedure coupled with one of the following objective functions

$$F_{1}' = \sum_{k=1}^{M} \sum_{i=1}^{N} \left[\ln\left(\frac{\gamma_{i1}}{\gamma_{i2}}\right)_{k} - \ln\left(\frac{x_{i2}}{x_{i1}}\right)_{k} \right]^{2}$$
(4)

$$F_{2}' = \sum_{k=1}^{M} \sum_{i=1}^{N} \sum_{j=1}^{2} \left[x_{ijk}^{\text{cal}} - x_{ijk}^{\text{exp}} \right]^{2}$$
(5)

.

with 3M > L, M being the available number of tie-lines, N the number of components and L the number of parameters.

The objective function F'_2 obviously yields a better agreement between experimental and calculated compositions, but requires a much longer computing time. As a result of that, F'_1 was used at the initial stages of the minimization procedure, changing later to F'_2 .

Prediction of equilibrium compositions

Prediction of multicomponent equilibrium data was made using not only the parameters obtained from binary data alone but also those calculated from ternary data. Agreement between calculated and experimental data is expressed in terms of composition root mean square deviations (RMSD).

RESULTS

NRTL and UNIQUAC equations

From the temperature-dependence analysis for the NRTL parameters (τ_{ij} and τ_{ji}), obtained from perfluorodecaline/hydrocarbon mutual solubility data, it is possible to infer that:

Linear temperature-dependence yields a better correlation of binary parameters, whenever prediction of both mutual solubility and of multicomponent data is considered. For mutual solubility data alone (Table 1 and Fig. 1) better results can be obtained for PFD/*n*-hexane and PFD/*n*-nonane with $A_k = \phi(1/T)$.

Significant deviations are found when data close to the critical solution temperature (C.S.T.) are taken into consideration, due not only to the inability of the equation to describe the solution behaviour, but also the experimental uncertainty for that temperature-composition range: RMSD values for PFD/*n*-hexane are lowered, from 13.4×10^{-3} to 3.8×10^{-3} , if the experimental tie-line close to C.S.T. is not considered.

Predicted C.S.T. values are greater for PFD/n-hexane and PFD/n-heptane, lower for PFD/n-nonane and PFD/1-heptene, and not significantly different from the experimental C.S.T., for the other binaries.

For fluorocarbon/hydrocarbon systems a value of $\alpha_{12} = 0.4$ has been recommended by Renon et al. (1968). No significant evidence of improvement on the predicted mutual solubility data has been found, when α_{12} was changed. That obviously does not apply to multicomponent equilibria.

Taking into account all the experimental results (binary, ternary and quaternary) $\alpha_{ij} = 0.4$ can be used for PFD/*n*-hexane and PFD/1-hexene but $\alpha_{ij} = 0.3$ is recommended for the other PFD/hydrocarbon systems.

System	NRTL equation	ation			IDINI	UNIQUAC equation	uo		UNIF	UNIFAC equation	tion
	$\tau_{ij} = \phi(T)$		$\tau_{ij} = \phi(1/T)$	L)	T _i)		Δu_{ij}		e	۵	3
	$\alpha_{ij} = 0.3$	$\alpha_{ij}=0.4$	$\alpha_{ij}=0.3$	$\alpha_{ij}=0.4$	$\phi(T)$	$\phi(1/T)$	$\phi(T)$	$\phi(1/T)$		a _{ij}	
PFD/ <i>n</i> -hexane	9.6	13.4	5.1	4.8	7.4	6.1 ¹	7.4	5.8 ¹	7.5	37.3 3	7.8
PFD/n-heptane	7.9	8.3	11.3	11.0	9.6	15.9	11.8	8.5	11.3	29.2	12.2
PFD/n-octane	6.0	6.8	11.1	12.4	13.1	13.7	18.5	16.7	12.1	21.4 4	45.3 ³
PFD/n-nonane	10.0	8.8	4.4	3.9	7.8	3.2	8.5	3.7	3.5	42.0	8.4
PFD/1-hexene	5.7	5.0	<i>T.T</i>	7.5	6.2	8.5	7.3	9.0	7.0	25.0 5	34.0 2
PFD/1-heptene	6.2	6.7	7.3	7.9	6.0	8.2	8.0	9.0	8.1	22.4	36.8 2

mutual solubility data available. $^{1-5}$ denote the number of upper tie-lines (close to C.S.T.) not included in the calculation. Ċ,

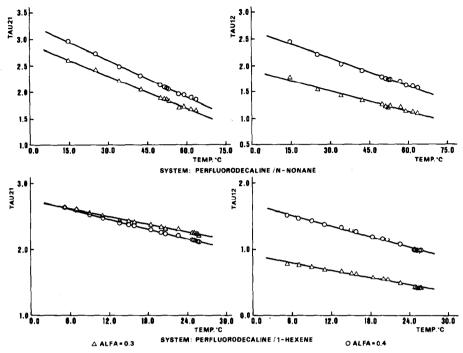


Fig. 1. NRTL equation: temperature dependence of the binary parameters.

For the analysis of ternary and quaternary data the following alternative approaches were adopted:

(1) prediction of equilibrium compositions using, for PFD/hydrocarbon binaries, the temperature-dependent parameters (obtained from correlation of mutual solubility data with the suggested values of α_{ij}), and assuming ideal behaviour for the hydrocarbon/hydrocarbon binaries. For temperatures above C.S.T. the binary parameters were obtained by extrapolation, assuming linear temperature-dependence of τ_{ij} ;

(2) direct correlation of ternary data, the number of adjusted parameters varying from 1 to 8, and keeping constant $\alpha_{ij} = 0.3$ for hydrocarbon/hydrocarbon systems; and

(3) using the temperature-dependent PFD/hydrocarbon parameters, obtained from mutual solubility data with the recommended α_{ij} , and adjusting the hydrocarbon/hydrocarbon parameters, using ternary tie-line data.

The overall comparative study of RMSD values for all the alternative methods and systems allows the recommendation of a set of NRTL temperature-dependent binary parameters that can be used for all the systems concerned (binary, ternary and quaternary). Tables 1 and 2 show RMSD values for some of the binary, ternary and quaternary PFD/hydrocarbon

System	Temp.	Type	NRTL				UNIQUAC	AC		UNIFAC	0
			q	٩	0	q	4	0	p	9	
PFD/n-heptane/	15		5.4	13.3	5.4	8.7	9.5	5.4	8.7	9.5	17.9
<i>n</i> -hexane	25	Ι	5.5	6.3	5.5	5.7	20.4	13.9	14.7	15.0	51.0
	30	I	22.2	41.2	25.2	24.9	38.7	28.2	31.7	39.4	79.0
PFD/1-hexene/	15	II	3.6	14.0	14.0	14.0	15.6	7.1	8.0	17.1	25.5
<i>n</i> -hexane	25	Ť	12.4	12.8	12.8	12.8	13.9	13.9	13.9	15.1	85.4
PFD/n-heptane/	15	II	8.4	18.5	11.3	17.4	9.9	8.4	9.6	10.2	18.4
1-hexene	25	II	11.8	12.6	11.8	12.4	25.2	23.8	24.9	18.4	33.4
	30	Ι	14.9	42.5	17.0	16.4	27.8	15.2	16.6	23.2 ²	72.2 ¹
PFD/n-heptane/	15	III	11.6	11.6	14.9	13.2	21.2	20.2	19.4	18.4	22.3
1-hexene/	25	II	11.9	11.4 ¹	11.7	11.9	13.1 ¹	43.3	13.5	13.4	47.0
<i>n</i> -hexane											
^a Best agreement between predicted and experimental results, for the NRTL equation. Usually obtained by direct correlation of ternary	tween predi	cted and ex	xperiments	d results,	for the NI	RTL equa	tion. Usua	lly obtain	ed by dire	set correlati	ion of ternary
data. Adjusted $\alpha_{i,i}$ values	alues may d	may differ from the recommended values	the recomm	nended va	lues.	I					
- -					-1	1		J TT.	- dense alle alle alle alle alle alle alle al	and the second and the second and the second and	then minteres

RMSD ($imes 10^3$) values for some ternary and quaternary PFD/hydrocarbon systems

TABLE 2

^b Temperature-dependent PFD/hydrocarbon parameters obtained from mutual solubility data. Hydrocarbon/hydrocarbon mixtures assumed ideal.

^c Direct correlation of ternary data. Recommended α_{ij} are used for NRTL equation.

^d Temperature-dependent PFD/hydrocarbon parameters obtained from mutual solubility data. Hydrocarbon/hydrocarbon parameters adjusted with ternary equilibrium data.

^e UNIFAC parameters dependent on the number of carbon atoms.

¹UNIFAC parameters obtained from simultaneous correlation of all available data.

¹⁻² denote the number of upper tie-lines (close to C.S.T.) not included in the calculation.

TABLE 3 Recomments

parameters	
Recommended	

kecommended parameters	meters				
System	8	NRTL		UNIQUAC	
		7 12	7 21	T ₁₂	⁷ 21
PFD/n-hexane	0.4	7.449-0.0214 T	10.760 - 0.0295 T	$0.8239 - 8.170 \times 10^{-4} T$	$-0.4420 + 5.15 \times 10^{-3} T$
PFD/n-heptane	0.3	5.292 - 0.0143 T	8.349 - 0.0208 T	$0.4511 + 4.350 \times 10^{-4} T$	$0.1505 + 3.050 \times 10^{-3} T$
PFD/n-octane	0.3	6.317 - 0.0169 T	7.067 - 0.0159 T	$0.0906 + 1.820 \times 10^{-3} T$	$0.6864 + 1.000 \times 10^{-3} T$
PFD/n-nonane	0.3	5.406 - 0.0129 T	8.395 - 0.0201 T	$0.6964 - 1.348 \times 10^{-4} T$	$0.0033 + 3.178 \times 10^{-3} T$
PFD/1-hexene	0.4	8.953 - 0.0267 T	9.363 - 0.0242 T	$0.0770 + 1.737 \times 10^{-3}$ T	$0.4668 + 1.951 \times 10^{-3} T$
PFD/1-heptene	0.3	5.459 - 0.0151 T	7.641 - 0.0174 T	$0.2640 - 1.143 \times 10^{-3} T$	$0.4331 + 1.891 \times 10^{-3} T$
UNIFAC					
$a_{ij} = A_{ij} + B_{ij} \cdot N_{\rm c} +$	$C_{ij} \cdot N_{\rm c}^2$				
$a_{\text{CH}_2 = \text{CH}/\text{CH}_2} = 2520.0 \text{ K}$	0.0 K	$a_{\rm CH_2/CH_2-CH} = -200.0 \rm K$	0.0 K		
$CH_2/CF_2(c)$		$CH_2 = CH/CF_2(c)$			
$A_{12} = 3942.0 - 13$	1.16 T	$A_{12} = 3.142 \times 10^4$	$-2.195 \times 10^2 T + 3.816$	$\times 10^{-1} T^2$	
$B_{12} = -96.11 + 3.151 T$	1.151 T	$B_{12} = -4.796 \times 10^3$	$B_{12} = -4.796 \times 10^3 + 3.397 \times 10 \ T - 5.954 \times 10^{-2} \ T^2$	$10^{-2} T^2$	
$C_{12} = 61.98 - 0$	1.1999 T	$C_{12} = 0$			
$A_{21} = -4190.0 + 13$	1.75 T	$A_{21} = -9.402 \times 10^4$	$A_{21} = -9.402 \times 10^4 + 6.557 \times 10^2 T - 1.140 T^2$	T^2	
$B_{21} = 1113.00 - 3.469 T$	8.469 T	$B_{21} = 1.422 \times 10^4$	$1.422 \times 10^4 - 9.898 \times 10 \ T + 1.721 \times 10^{-1} \ T^2$	$10^{-1} T^2$	
$C_{21} = 72.18 + 0.2218 T$).2218 T	$C_{21} = 0$			

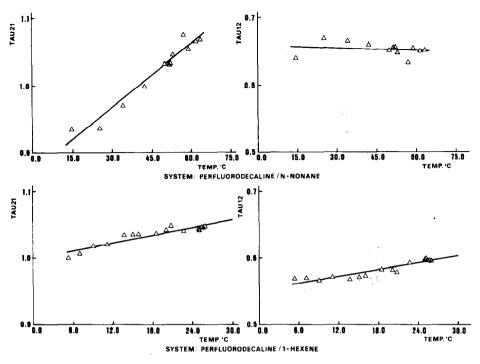


Fig. 2. UNIQUAC equation: temperature dependence of the binary parameters.

systems studied (building up to the quaternary system PFD/n-heptane/1-hexene/n-hexane). The lowest RMSD values (usually obtained by direct correlation of ternary data) were retained as a standard of reference to judge the relative adequacy of a given method for a particular system.

A similar analysis was conducted for the UNIQUAC equation with equivalent results (Tables 1, 2, 3 and Fig. 2). It must be pointed out that:

(1) in the temperature-dependence analysis of the UNIQUAC parameters, the relationships (1) and (2) were applied both to τ_{ij} and Δu_{ij} (Table 1). The linear temperature dependence of τ_{ij} yields the best overall results, when binary and multicomponent data are accounted for; and

(2) although a worst fit in terms of τ_{ij} is obtained for the UNIQUAC equation, if compared with the NRTL equation (Figs. 1 and 2), the deviations are smoothed out in terms of compositions (Table 1), due to the difference in the definition of τ_{ij} , for the two correlating equations.

Predicted and experimental tie-line and binodal curve data are represented in Figs. 3 and 4, for PFD/n-heptane/n-hexane at 15 and 25°C.

UNIFAC equation

One of the basic assumptions of a 'contribution of groups method' is that the interaction parameters between groups are independent of the molecules

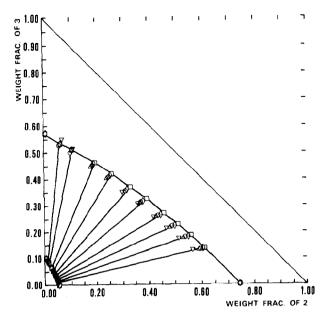


Fig. 3. PFD(1)/*n*-heptane(2)/*n*-hexane(3) Temp. = 15°C. \Box ----- \Box Experimental; \Diamond NRTL equation (α = 0.3, 0.4, 0.3); \bigcirc UNIQUAC equation; \triangle UNIFAC equation. (P = F(NC)); ∇ UNIFAC equation (P-sim. corr.).

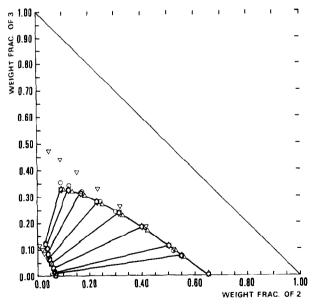


Fig. 4. PFD(1)/n-heptane(2)/n-hexane(3) Temp. = 25°C. \Box — \Box Experimental; \Diamond NRTL equation ($\alpha = 0.3, 0.4, 0.3$); \bigcirc UNIQUAC equation; \triangle UNIFAC equation. (P = F(NC)); \forall UNIFAC equation (P-sim. corr.).

where groups occur. That is obviously the main advantage of such methods, enabling predictions of multicomponent equilibria once the interaction parameters between groups (a_{ij}) are known.

For PFD/*n*-alkane mixtures the interaction parameters between groups CH_3 , CH_2 , $CF_2(c)$ and CF(c) must be taken into account. Considering

$$a_{\rm CH_3/CH_2} = a_{\rm CH_2/CH_3} = 0 \tag{6}$$

$$a_{CH_{3}/CF_{2}(c)} = a_{CH_{3}/CF_{2}(c)} = a_{CH_{3}/CF_{2}(c)} = a_{CH_{3}/CF_{2}(c)}$$
(7)

$$a_{\rm CF_2(c)/CH_2} = a_{\rm CF(c)/CH_2} = a_{\rm CF_2(c)/CH_3} = a_{\rm CF(c)/CH_3}$$
(8)

the interaction parameters $a_{CH_2/CF_2(c)}$ and $a_{CF_2(c)/CH_2}$ can be obtained from mutual solubility data for any PFD/alkane system.

Having calculated the parameters, from the experimental data for a given binary mixture, we should be able to predict the mutual solubility data for any other PFD/n-alkane mixture. The analysis of PFD/hydrocarbon binary and multicomponent equilibrium data revealed, however, significant differences between the group interaction parameters obtained from experimental data determined for each PFD/hydrocarbon system. As a result the following alternative approaches were used, and their results compared, in terms of RMSD between predicted and experimental compositions:

(1) simultaneous correlation of all mutual solubility data available for PFD/n-alkanes, allowing for the temperature dependence of the interaction parameters; and

(2) analysis of the parameters dependence on the number of carbon atoms of the alkane (N_c) and the temperature (T), with

$$a_{ii} = A_{ij} + B_{ij} \cdot N_{\rm c} + C_{ij} \cdot N_{\rm c}^2 \tag{9}$$

with A_{ij} , B_{ij} and C_{ij} temperature-dependent. The overall analysis of all available data allows the recommendation of a set of interaction parameters (Table 3), dependent on the number of carbon atoms and the temperature.

The above-mentioned results, together with the parameters recommended by Jorgensen et al. (1979) or by Magnussen et al. (1981), for $CH_2=CH/CH_2$ and the mutual solubility data for PFD/1-hexene and PFD/1-heptene, allow the calculation of the group interaction parameters for $CH_2=CH/CF_2(c)$. The best results are obtained when parameters recommended by Jorgensen et al. (1979) are used.

Recommended values are presented in Table 3. It must be pointed out that in the selection of a recommendable set of $CH_2=CH/CF_2$ parameters, both PFD/hydrocarbon and perfluoromethylcyclohexane/hydrocarbon data were considered. If PFD/hydrocarbon data alone were taken into account a different temperature-dependence law could be recommended.

For comparative purposes the calculated RMSD values for the systems previously referred to are included in Tables 1 and 2 and the experimental and calculated tie-line and binodal curve data are represented in Figs. 3 and 4, for PFD/*n*-heptane/*n*-hexane at 15 and 25°C.

CONCLUSIONS

Results can be summarized as follows:

(1) With a slight loss of accuracy (relative to the results obtained with the best parameters for each individual system) it is possible to obtain a set of NRTL, UNIQUAC and UNIFAC parameters applicable to all binary and multicomponent mixtures of perfluorodecaline and hydrocarbons.

(2) The overall results (considering all binary and multicomponent mixtures) are better for the NRTL equation, using the recommended values for α_{ij} , but the predicted multicomponent data are strongly dependent on the selected α_{ij} for the partially miscible binaries.

(3) Direct correlation of ternary data yields the best agreement between predicted and experimental data, but for the NRTL and UNIQUAC equations results do not significantly differ from those obtained with PFD/hy-drocarbon parameters calculated from mutual solubility data and hydrocarbon parameters adjusted with ternary tie-line data.

(4) For the UNIFAC equation the RSMD values between experimental and calculated compositions are, in general, much larger than for the other equations and the simultaneous correlation of the binary data available does not seem recommendable for the systems considered. Correlation of group interaction parameters with the number of carbon atoms improves significantly the prediction of multicomponent data.

(5) Owing to cumulative errors, resulting from the step-by-step method used for the calculation of group interaction parameters, the larger deviations found with UNIFAC for PFD/alkene mixtures were expected: $CH_2=CH/CF(c)$ interactions were the last to be accounted for using the values previously assumed for all the other groups.

LIST OF SYMBOLS

 τ_{ij} (NRTL) NRTL adjustable parameters defined as (Renon and Prausnitz, 1968):

$$\tau_{ij} = \frac{g_{ij} - g_{jj}}{RT}$$

τ_{ij} (UNIQUAC) UNIQUAC adjustable parameters defined as (Abrams and Prausnitz, 1975):

$$\tau_{ij} = \exp\left(-\frac{u_{ij}-u_{jj}}{RT}\right)$$

 a_{ij} (UNIFAC) UNIFAC group parameters defined as (Fredenslund et al., 1975):

$$a_{ij} = \frac{U_{ij} - U_{jj}}{R}$$

 g_{ij} , u_{ij} measure of the interaction energy between molecules *i* and *j*. U_{ii} measure of the interaction energy between groups *i* and *j*.

ACKNOWLEDGEMENTS

The authors express their gratitude to the Instituto Nacional de Investigação Científica, which through the C.Q.P.A. (Universidade do Minho) and C.P.Q. (Universidade Técnica de Lisboa), supported this work.

The computing facilities offered by Centro de Informática (I.S.T.) are also gratefully acknowledged.

REFERENCES

.

- Abrams, D.S. and Prausnitz, J.M., 1975. Statistical thermodynamics of multicomponent liquid mixtures: a new expression for the excess Gibbs energy of partly or completely miscible systems. A.I.Ch.E. J., 21: 116.
- Fredenslund, A., Jones, R.L. and Prausnitz, J.M., 1975. Group-contribution estimation of activity coefficients in nonideal liquid mixtures. A.I.Ch.E. J., 21: 1086.
- Jorgensen, S.S., Kolbe, B., Gmehling, J. and Rasmussen, P., 1979. Vapour-liquid equilibria by UNIFAC group contribution: revision and extension. Ind. Eng. Chem. Proc. Des. Dev., 18: 714.
- Magnussen, T., Rasmussen, P. and Fredenslund, A., 1981. UNIFAC parameter table for prediction of liquid-liquid equilibria, Ind. Eng. Process. Des. Dev., 20: 331.
- Renon, H. and Prausnitz, J.M., 1968. Local composition in thermodynamic excess functions for liquid mixtures. A.I.Ch.E. J., 14: 135.
- Renon, H., Asselineau, L., Cohen, G. and Raimbault, G., 1971. Calcul sur ordinateur des equilibres liquide-vapour et liquide-liquide. Ed. Technip, Paris, p. 15.
- Soares, L.J.S., 1972. Liquid-Liquid Equilibrium Studies. Ph.D. Thesis, University of Birmingham.
- Soares, L.J.S., Ashton, N.F. and Ellis, S.R.M., 1974. Prediction of multicomponent liquid equilibria data. Proceedings of ISEC'74, V2, 1813, Lyon.