

Towards a genome-scale kinetic modeling of Escherichia coli metabolism



Rafael S. Costa, Daniel Machado, Isabel Rocha, Eugénio C. Ferreira

IBB - Institute for Biotechnology and Bioengineering, Centre of Biological Engineering, Universidade do Minho, Campus de Gualtar, 4710-057 Braga, Portugal E-mail {rafacosta, dmachado, irocha, ecferreira} @deb.uminho.pt



OVERVIEW

Introduction

In the last times, a great effort has been carried out by researchers to develop different approaches for large-scale kinetic metabolic networks. To reduce the large number of kinetic parameters required by a mechanistic kinetic model, approximated kinetic equations are often employed. For example, in (Jamshidi and Palsson, 2008) the authors proposed a approximate modeling approach composed of mass-action kinetics by integration of genomic, proteomic, metabolomic and fluxomic data. One disadvantage of this approach is the need of concentrations of a large number of reaction intermediates. Another approach was developed by Smallbone and co-workers (2010) proposed a method combining two modeling approaches (approximated lin-log kinetics and constraint-based modeling), in which the parameters (elasticities) are given by the negative stoichiometric coefficient for the respective metabolites and/or derived from available kinetic models within online Biomodels database. The reference steady state fluxes are estimated by the FBA approach. However, using the negative stoichiometric coefficient values as parameter and the parameters taken from yeast or other species models are a rough estimation and may result in false predictions. Developing computational approaches of dynamic large-scale metabolic networks is hence a major challenge.

Aims

In the present work, we test an alternative strategy with a relatively small number of kinetic parameters composed by the approximated lin-log kinetics, coupled with a constraint-based method and a priori model reduction based on time scale analysis and a conjunctive fusion approach (Machado et al. 2010), for building a genome-scale kinetic model of Escherichia coli metabolism. This workflow was evaluated for the condensed version of a genome-scale network of E. coli (Orth et al., 2010).

The presented approach appears to be a promising mechanism for detailed kinetic modeling at the genome-scale of the metabolism of other organisms.

METHODOLOGY

Metabolic Network of the E. coli metabolism

Condensed Genome-Scale Core Model includes:

- Glycolysis, TCA cycle and Pentose

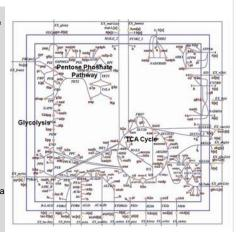
Phosphate Pathway

- 62 Internal Reactions
- 14 Exchange Reactions
- 63 Metabolites

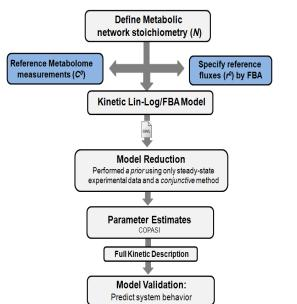
Available at:

http://gcrg.ucsd.edu/In_Silico_Orga

nisms/E coli/E coli SBML



Flow Chart Ilustrating the Methodology Used



Jamshidi N, Palsson BO (2008) Molecular Systems Biology, 4:171-180 Smallbone K, Simeonidis E, Broomhead DS, Kell DB (2007) FEBS Journal, 274: 5576-5585

Machado D, Costa RS, Rocha M, Rocha I, Tidor B, Ferreira EC (2010) BioPPN10 Smallbone K, Simeonidis E, Swainston N, Mendes P (2010) BMC Systems Biology 4: 6 Proceedings, 101-115

- Acknowledgments


 Fundacato para a Cifencia o Tecnologia Ministério para a Ciência e Tecnologia

 Fündacato para a Cifencia o Tecnologia Ministério para a Ciência e Tecnologia

 Füdging Systems and Synthetic Biology for the development of Improved Microbial Cell Factories.


 FCT competition for funding in the context of the MTP-Portigal Program in Bioengineering, 2008

 The authors thank Dr. Chassagnole which provided the experimental data sels.




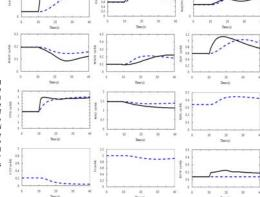
metabolite concentrations over time course produced by the reduced lin-log model (dashed blue line) and the chanistic model (black solid line) of some metabolites after a glucos impulse (1.67mM) of the reduced core E. coli dynamic metabolic network For MAL, ICIT and PI, only simulation results for the model are shown. The prediction relative error for all the

metabolites in the network is 23.22%



3. Model Validation New Input





SUMMARY AND CONCLUSIO

- Automatic tool to help the modeler to create all the rate equations in large-scale kinetic metabolic models is created
- ✓ A new approach for dynamic modeling of genome-scale *E. coli* metabolic network is presented
- ✓ Makes this approach scalable to large and even genome-scale metabolic networks
- Presented approach appears a promising mechanism to detailed kinetic modeling at the genome-scale of other metabolic networks.